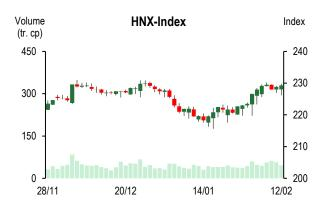


# **EQUITY NEWS** 13/02/2025

| 12/02/2025                       | н        | OSE      | Vì       | N30      | 1      | HNX      |
|----------------------------------|----------|----------|----------|----------|--------|----------|
|                                  | Value    | Change % | Value    | Change % | Value  | Change % |
| Closing rate                     | 1,266.91 | -0.12%   | 1,335.68 | -0.20%   | 229.32 | 0.20%    |
| Total volume (mil. shares)       | 506.43   | -19.49%  | 159.25   | -43.52%  | 46.43  | -20.83%  |
| Matched volume (mil. shares)     | 461.84   | -19.26%  | 131.28   | -44.77%  | 46.05  | -19.65%  |
| 20-session average (mil. shares) | 463.51   | -0.36%   | 159.62   | -17.75%  | 44.85  | 2.69%    |
| Total value (bil dong)           | 11,308   | -20.48%  | 4,885    | -37.07%  | 698    | -9.99%   |
| Matched value (bil dong)         | 10,149   | -20.34%  | 4,114    | -37.72%  | 683    | -10.13%  |
| 20-session average (bil dong)    | 10,540   | -3.71%   | 4,944    | -16.78%  | 693    | -1.35%   |
|                                  |          |          |          |          |        |          |
| Number of gainers                | 209      | 40%      | 11       | 37%      | 78     | 35%      |
| Number of droppers               | 226      | 43%      | 14       | 47%      | 79     | 35%      |
| Stand still codes                | 93       | 18%      | 5        | 17%      | 69     | 31%      |
|                                  |          |          |          |          |        |          |





## REMARKABLE POINTS ON THE MARKET

The market opened in green but selling pressure took control so the index closed in red. The liquidity was lower than yesterday but still at 20-session average. On February 12, SBV listed central rate with a growth of 28 dong to 24,550 dong/USD, seeing the 8<sup>th</sup> growth in a row. The cash flow differentiated with light on Public Investment, Insurance, and Telecommunication while it was negative on Textile, Steel, and Real estate. For impact on points, contributing in the growth was the pull from BVH, VNM, LPB, and VHM, while BID, VCB, MBB, and HPG dropped. Foreign investors saw another net selling of 409.02 billion, focusing on MWG, HPG, and VHM.

#### TECHNICAL POINT OF VIEW

In technical term, VN-Index created spinning top candle, showing selling pressure. The index is still moving within the strong dropping candle body from the beginning of the week. A positive point is that the liquidity was low, showing that the selling is not strong yet. VN30 saw similar situation but the liquidity dropped stronger, mainly from Banking. HNX-Index stayed in green but is closing in on strong resistant level around 230-232, and RSI was high, so it will shake. In general, the market might lean on flat movement with upper resistant being 1,280 and lower support is 1,250 points. The cash flow started differentiating again as there were only a few standing out codes, therefore, the status should be partly sell on the codes that reached target.

### **RECOMMENDING CODES: Sell PTB**

(Details in page 2)



# RECOMMENDING CODES AS PER TECHNICAL SIGNS

# Codes of the day

| No | Ticker | Recom-<br>mend | Recommen-<br>ded date | Current<br>Price | Operation<br>Price | Current<br>profit/loss | Target<br>Price | Expected profit | Cut<br>loss<br>price | Expected<br>Loss | Note  |
|----|--------|----------------|-----------------------|------------------|--------------------|------------------------|-----------------|-----------------|----------------------|------------------|---|
| 1  | РТВ    | Sell           | 13/02/2025            | 60.50            | 63.60              | -4.9%                  | 69.0            | 8.5%            | 60                   | -5.7%            | The drop denied the gain, returning to dropping trend |

# List of recommended codes

| No | Ticker | Recom-<br>mend | Recommen-<br>ded date | Current<br>Price | Operation<br>price | Current<br>profit/<br>loss | Target<br>Price | Expected profit | Cut<br>loss<br>price | Expected<br>Loss | Note   |
|----|--------|----------------|-----------------------|------------------|--------------------|----------------------------|-----------------|-----------------|----------------------|------------------|--|
| 1  | СТС    | Buy            | 15/01/2025            | 40.50            | 36.95              | 9.6%                       | 41              | 11.0%           | 35.4                 | -4.2%            |  |
| 2  | ACB    | Buy            | 16/01/2025            | 25.65            | 24.90              | 3.0%                       | 26.5            | 6.4%            | 24                   | -4%              |  |
| 3  | DRI    | Buy            | 20/01/2025            | 12.80            | 12.20              | 4.9%                       | 14.5            | 18.9%           | 11.4                 | -7%              |  |
| 4  | PNJ    | Buy            | 21/01/2025            | 95.00            | 95.5               | -0.5%                      | 102             | 6.8%            | 93                   | -3%              | Adjust after paying dividend of 600 dong/share |
| 5  | ELC    | Hold           | 06/02/2025            | 29.70            | 27.7               | 7.2%                       | 32              | 15.5%           | 26.4                 | -5%              |  |
| 6  | НАХ    | Buy            | 05/02/2025            | 16.75            | 17.1               | -2.0%                      | 20              | 17%             | 16.1                 | -6%              |  |



# DAILY NEWS Domestic News

# Submitting to Parliament with 2025 growth target of 8% and up, GDP is about 500 billion USD

Under Prime Minister's authorization, Minister of Planning and Investment Nguyen Chi Dung presented Adjusted project on socioeconomic development in 2025 with growth target of 8% and up. The growth in industry – construction is about 9.5% and up (in which, processing and manufacturing growth is 9.7% and up); service growth is 8.1% and up; agriculture, forestry, and aqua products is 3.9% and up. Economic sections see higher growth of 0.7-1.3% from 2024; industry – construction, especially processing and manufacturing will still be the lead for growing.

2025 GDP is about over 500 billion USD, GDP per capita is over 5,000 USD. Public investment is about 36 billion USD (or 875 trillion, about 84.3 trillion dong higher than target assigned for 2025 at 790.7 trillion), private investment is about 96 billion USD, FRI is about 28 billion USD, other investment is about 14 billion USD; total retail and service revenue (current price) in 2025 increases by about 12% and up; total import-export growth in 2025 is 12% and up; trade surpass is about 30 billion. Average CPI growth is about 4.5-5%.

## MSCI Frontier Markets Small Cap Index added 4 and canceled 1 Vietnam stocks

According to Q1 review released on early morning February 12, 2025, there were 22 codes added and 12 canceled from MSCI Frontier Markets Small Cap Index. In which, 4 Vietnam codes added were DC4, DSC, TRC, and TNH. On the other side, FIR was the only one canceled.

So, after February review, Small Cap added 10 codes, raising total number to 413 codes.

### USD rate in banks increased strongly, creating new record

VND/USD central rate on February 12 is 24,550 dong/USD, 28 dong higher than yesterday. It is the history record for central rate. From the first session after Tet holidays (February 3) until now, central rate has increased by 225 dong.

In banks, USD selling rate in banks has moved to near 25,800 dong/USD. Vietcombank raised the rate by 177 don on both sides to 25,387-25,777 dong/USD (buying-selling). BIDV also raised it by 165 dong to 25,415-25,775 dong/USD. VietinBank raised it to 25,430-25,777 dong/USD, up by 174 dong on buying and 161 dong on selling sides.

Not only in big state owned banks, USD rate in private commercial banks also increased strongly. Techcombank cash-trading USD buying rate is 25,390 dong/USD, and selling is 25,777 dong/USD. Sacombank raised it to 25,390 – 25,770 dong/USD (buying-selling), 160 dong higher on both sides.

Source: Vietstock



### **Listed Company News**

#### Masan Group set 2025 profit growth target at 52%

In Q4/2024, Masan Group (HOSE: MSN) profit is 691 billion, 14 times of same period 2023. Ending 2024, MSN completed nearly 200% profit target in basic scenario with nearly 2 trillion, nearly 4.8 times of 2023. Contributing in this positive result is the sustainable growth in retail section.

In 2025, according to the company, Masan expects EAT at 4,875-6,500 billion, up by 14-52% from 4,272 billion in 2024.

#### **Bao Minh Insurance profit is the lowest of 4 years**

According to Q4/2024 finance statements in Bao Minh Insurance (HOSE: BMI), net profit dropped by 42% YoY to over 43 billion. The reason is the drop of insurance and finance sections by 25% and 28% YoY to 72 and 29 billion dong respectively.

For 2024, BMI insurance section profit dropped slightly by 2% YoY to 253 billion, while expense growth is similar to revenue. Deposit interest and dividend received dropped so finance profit dropped by 25% YoY to 210 billion and management expense increased by 14% to 199 billion. As the result, BMI net profit dropped by 28% YoY to 238 billion. It is also the lowest profit in BMI since 2021.

Expecting this result, BMI leader board lowered 2024 EBT target by 29%, from 377 to 268 billion. Comparing to initial target, BMI only completed 72% profit target, but with adjusted target, it completed 102%.

# STK slowed down in 2024 but expects net profit at 11 times in 2025

Century Fiber (HOSE: STK) expects that net revenue in 2025 will be 4,332 billion, up by 258% YoY. Net profit is also expected to increase strongly to 521 billion, over 11 times of same period last year. It is the highest revenue and profit targets ever set.

The targets were set after a challenging year in 2024 as STK net profit was only 45.6 billion, down by 48% YoY, completing less than 15% year-target. Net revenue is 1,210 billion, down by 15% YoY, completing 45% year-target. Gross margin in 2024 also dropped by 1,5 percent-points YoY to 13.3%.

Source: Vietstock



# MARKET STATISTICS

# **TOP 5 IMPACTING GAINERS**

| HOSE |  |  |  |
|------|--|--|--|
| HOSE |  |  |  |

| Ticker | Closing | % change | % impact |
|--------|---------|----------|----------|
| BVH    | 54,400  | 3.23%    | 0.02%    |
| VNM    | 61,000  | 0.99%    | 0.02%    |
| VHM    | 38,000  | 0.66%    | 0.02%    |
| LPB    | 37,350  | 0.95%    | 0.02%    |
| GEE    | 47,100  | 6.92%    | 0.02%    |

| Ticker | Closing | % change | % impact |
|--------|---------|----------|----------|
| KSV    | 233,100 | 1.26%    | 0.16%    |
| HGM    | 346,500 | 10.00%   | 0.10%    |
| VNR    | 25,200  | 5.88%    | 0.07%    |
| VIF    | 17,500  | 3.55%    | 0.06%    |
| PVS    | 33,900  | 0.89%    | 0.04%    |

HNX

# **TOP 5 IMPACTING DROPPERS**

HOSE HNX

| Ticker | Closing | % change | % impact |
|--------|---------|----------|----------|
| BID    | 40,000  | -1.11%   | -0.06%   |
| VCB    | 91,500  | -0.44%   | -0.04%   |
| MBB    | 22,700  | -1.30%   | -0.03%   |
| HPG    | 25,850  | -0.96%   | -0.03%   |
| TCB    | 25,700  | -0.77%   | -0.03%   |

| Ticker | Closing | % change | % impact |
|--------|---------|----------|----------|
| MBS    | 27,500  | -0.72%   | -0.03%   |
| CLM    | 78,000  | -7.69%   | -0.02%   |
| DHT    | 87,400  | -0.91%   | -0.02%   |
| NTP    | 60,600  | -0.66%   | -0.02%   |
| CEO    | 12,800  | -0.78%   | -0.01%   |

# **TOP 5 IN MATCHING VOLUME**

HOSE HNX

| Ticker | Matching vol.<br>(share) | Matching value<br>(bn. Dong) |
|--------|--------------------------|------------------------------|
| HPG    | 13,651,300               | 354.4                        |
| VCG    | 15,583,600               | 333.0                        |
| STB    | 8,553,900                | 330.5                        |
| TCB    | 11,524,500               | 297.4                        |
| MWG    | 4,848,400                | 275.2                        |

| Ticker | Matching vol.<br>(share) | Matching value<br>(bn. Dong) |
|--------|--------------------------|------------------------------|
| SHS    | 6,740,441                | 91.8                         |
| PVS    | 2,230,539                | 75.6                         |
| MBS    | 1,910,078                | 53.1                         |
| MST    | 5,855,005                | 42.5                         |
| IDC    | 767,481                  | 41.3                         |

# **TOP 5 IN MATCHING VALUE**

HOSE HNX

| Ticker | Put Through vol.<br>(share) | Put through value<br>(bn. Dong) |
|--------|-----------------------------|---------------------------------|
| VIC    | 7,643,000                   | 305.3                           |
| SJS    | 1,598,000                   | 155.4                           |
| SHB    | 7,400,008                   | 77.8                            |
| HPG    | 2,735,011                   | 71.4                            |
| VPB    | 3,490,003                   | 67.8                            |

| Matching vol.<br>(share) | Put through value<br>(bn. Dong) |
|--------------------------|---------------------------------|
| 176,600                  | 11.9                            |
| 200,000                  | 2.8                             |
|                          |                                 |
|                          |                                 |
|                          | (share)<br>176,600              |



# STATISTICS ON FOREIGN INVESTORS' TRADE

| Exchange | Buying vol.<br>(mil. Share) | Buying value<br>(Bn. dong) | Selling volume<br>(mil. Share) | Selling value<br>(Bn. dong) | Net volume<br>(mil. Share) | Net value<br>(Bn. dong) |
|----------|-----------------------------|----------------------------|--------------------------------|-----------------------------|----------------------------|-------------------------|
| HOSE     | 30.68                       | 945.67                     | 46.74                          | 1,354.56                    | (16.05)                    | (408.89)                |
| HNX      | 1.32                        | 34.02                      | 1.51                           | 43.55                       | (0.19)                     | (9.53)                  |
| Total    | 32.00                       | 979.69                     | 48.24                          | 1,398.11                    | (16.24)                    | (418.42)                |



# **TOP 5 BOUGHT-IN**

| HOSE | HNX   |
|------|-------|
| HOSE | IIIVA |

| Ticker | Closing rate | Volume<br>(share) | Value<br>(Bn. dong) |
|--------|--------------|-------------------|---------------------|
| VNM    | 61,000       | 2,153,280         | 130.78              |
| FPT    | 145,000      | 685,900           | 99.43               |
| VCG    | 21,550       | 2,505,000         | 53.56               |
| VTP    | 161,100      | 272,300           | 43.71               |
| MSN    | 69,000       | 516,200           | 35.52               |

| Ticker | Closing rate | Volume<br>(share) | Value<br>(Bn. dong) |
|--------|--------------|-------------------|---------------------|
| PVS    | 33,900       | 402,700           | 13.62               |
| IDC    | 53,800       | 182,000           | 9.80                |
| SHS    | 13,500       | 345,000           | 4.71                |
| PVB    | 34,800       | 35,200            | 1.19                |
| NAG    | 11,300       | 85,400            | 0.95                |

# **TOP 5 SOLD-OUT**

HOSE HNX

| Ticker | Closing rate | Volume<br>(share) | Value<br>(Bn. dong) |
|--------|--------------|-------------------|---------------------|
| MWG    | 56,400       | 2,316,100         | 131.39              |
| FPT    | 145,000      | 617,800           | 89.57               |
| VNM    | 61,000       | 1,298,845         | 78.89               |
| HPG    | 25,850       | 2,939,060         | 76.21               |
| STB    | 38 650       | 1.662.300         | 64 45               |

| Ticker | Closing rate | Volume<br>(share) | Value<br>(Bn. dong) |
|--------|--------------|-------------------|---------------------|
| IDC    | 53,800       | 497,300           | 26.78               |
| CEO    | 12,800       | 222,225           | 2.89                |
| MBS    | 27,500       | 66,000            | 1.83                |
| PVS    | 33,900       | 48,628            | 1.65                |
| SHS    | 13,500       | 107,700           | 1.46                |

# **TOP 5 NET BUYING**

HOSE HNX

| Ticker | Closing rate | Volume<br>(share) | Value<br>(Bn. dong) |
|--------|--------------|-------------------|---------------------|
| VNM    | 61,000       | 854,435           | 51.88               |
| VCG    | 21,550       | 2,392,900         | 51.18               |
| VTP    | 161,100      | 218,734           | 35.19               |
| MSN    | 69,000       | 465,884           | 32.05               |
| KBC    | 29,000       | 1,088,960         | 31.82               |

| Ticker | Closing rate | Volume<br>(share) | Value<br>(Bn. dong) |
|--------|--------------|-------------------|---------------------|
| PVS    | 33,900       | 354,072           | 11.97               |
| SHS    | 13,500       | 237,300           | 3.24                |
| PVB    | 34,800       | 30,300            | 1.03                |
| NAG    | 11,300       | 85,400            | 0.95                |
| MST    | 7,300        | 56,200            | 0.39                |

This news is distributed by Research Department – Phu Hung Securities JSC. All the above information is collected from trusted sources. However, because the stock market sees influences from many complicated factors and is hard to predict, investors must be responsible for their own investments.



# **TOP 5 NET SELLING**

| Ticker | Closing rate | Volume<br>(share) | Value<br>(Bn. dong) |
|--------|--------------|-------------------|---------------------|
| MWG    | 56,400       | (1,968,500)       | (111.64)            |
| HPG    | 25,850       | (1,950,654)       | (50.54)             |
| VHM    | 38,000       | (1,216,123)       | (46.21)             |
| HCM    | 29,000       | (1,460,250)       | (42.75)             |
| VCB    | 91,500       | (415,811)         | (38.14)             |

# HNX

| Ticker | Closing rate | Volume<br>(share) | Value<br>(Bn. dong) |
|--------|--------------|-------------------|---------------------|
| IDC    | 53,800       | (315,300)         | (16.99)             |
| CEO    | 12,800       | (222,225)         | (2.89)              |
| MBS    | 27,500       | (66,000)          | (1.83)              |
| VTZ    | 16,900       | (83,600)          | (1.41)              |
| TNG    | 22,700       | (33,752)          | (0.77)              |

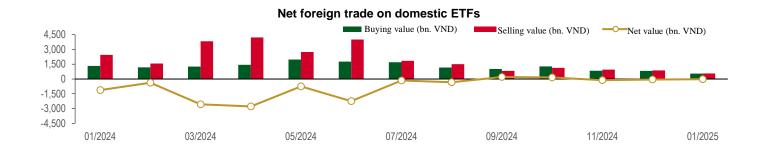
#### STATISTICS ON DOMESTIC ETF SHARE TRADE

#### PRICE STATISTICS

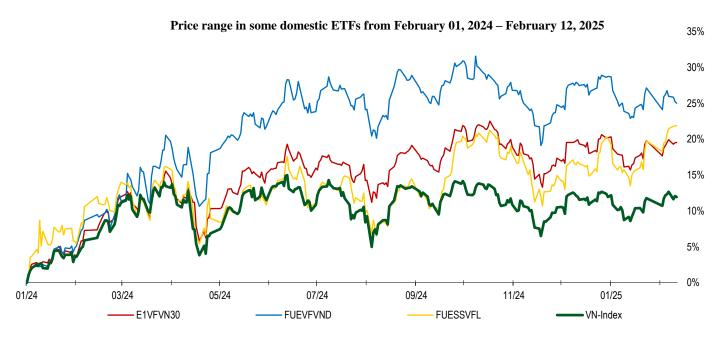
| PRICE STATISTICS |          |                   |                     |  |
|------------------|----------|-------------------|---------------------|--|
| Ticker           | % change | Volume<br>(share) | Value<br>(Bn. dong) |  |
| E1VFVN30         | 0.0%     | 98,800            | 2.31                |  |
| FUEMAV30         | 0.0%     | 10,900            | 0.17                |  |
| FUESSV30         | 0.4%     | 184,200           | 3.05                |  |
| FUESSV50         | 0.3%     | 16,800            | 0.34                |  |
| FUESSVFL         | 0.0%     | 65,500            | 1.47                |  |
| FUEVFVND         | -0.2%    | 849,600           | 27.70               |  |
| FUEVN100         | 0.5%     | 61,100            | 1.09                |  |
| FUEIP100         | 0.0%     | 0                 | 0.00                |  |
| FUEKIV30         | 0.7%     | 400               | 0.00                |  |
| FUEDCMID         | 0.3%     | 15,000            | 0.18                |  |
| FUEKIVFS         | -0.4%    | 900               | 0.01                |  |
| FUEMAVND         | 0.7%     | 10,000            | 0.14                |  |
| FUEFCV50         | 1.4%     | 3,600             | 0.04                |  |
| FUEBFVND         | 0.0%     | 0                 | 0.00                |  |
| FUEKIVND         | 0.0%     | 0                 | 0.00                |  |
| FUEABVND         | 0.0%     | 0                 | 0.00                |  |
| Total            |          | 1,316,800         | 36.50               |  |

# FOREIGN INVESTORS' TRADE

| Ticker   | Buying value<br>(Bn. dong) | Selling value<br>(Bn. dong) | Net value<br>(Bn. dong) |
|----------|----------------------------|-----------------------------|-------------------------|
| E1VFVN30 | 0.76                       | 0.68                        | 0.08                    |
| FUEMAV30 | 0.02                       | 0.16                        | (0.14)                  |
| FUESSV30 | 2.85                       | 2.82                        | 0.03                    |
| FUESSV50 | 0.30                       | 0.00                        | 0.30                    |
| FUESSVFL | 0.08                       | 0.10                        | (0.02)                  |
| FUEVFVND | 23.06                      | 10.04                       | 13.02                   |
| FUEVN100 | 0.04                       | 0.10                        | (0.07)                  |
| FUEIP100 | 0.00                       | 0.00                        | 0.00                    |
| FUEKIV30 | 0.00                       | 0.00                        | (0.00)                  |
| FUEDCMID | 0.02                       | 0.18                        | (0.16)                  |
| FUEKIVFS | 0.01                       | 0.01                        | (0.00)                  |
| FUEMAVND | 0.00                       | 0.11                        | (0.11)                  |
| FUEFCV50 | 0.00                       | 0.00                        | 0.00                    |
| FUEBFVND | 0.00                       | 0.00                        | 0.00                    |
| FUEKIVND | 0.00                       | 0.00                        | 0.00                    |
| FUEABVND | 0.00                       | 0.00                        | 0.00                    |
| Total    | 27.14                      | 14.20                       | 12.94                   |







# STATISTICS ON GUARANTEED WARRANT TRADE

| Warrant<br>code (*) | Closing<br>rate<br>(VND) | Change<br>(%) | Matched<br>volume | Day to<br>maturity | Price<br>(VND) | Theoretical<br>buying rate<br>(VND) (**) | Difference<br>from<br>closing rate<br>(VND) | Operating<br>price<br>(VND) | Converting<br>rate n:1 | Matured<br>date |
|---------------------|--------------------------|---------------|-------------------|--------------------|----------------|--|---|-----------------------------|------------------------|-----------------|
| CACB2403            | 480                      | -7.7%         | 623,300           | 75                 | 25,650         | 324                                      | (156)                                       | 25,000                      | 4.00                   | 24/04/2025      |
| CACB2404            | 730                      | -3.9%         | 1,494,040         | 166                | 25,650         | 452                                      | (278)                                       | 25,000                      | 4.00                   | 24/07/2025      |
| CACB2405            | 800                      | 2.6%          | 100               | 91                 | 25,650         | 282                                      | (518)                                       | 25,500                      | 4.00                   | 12/05/2025      |
| CACB2501            | 1,150                    | -6.5%         | 3,500             | 166                | 25,650         | 705                                      | (445)                                       | 24,500                      | 3.00                   | 24/07/2025      |
| CACB2502            | 2,050                    | -1.0%         | 32,200            | 407                | 25,650         | 718                                      | (1,332)                                     | 28,000                      | 2.00                   | 24/03/2026      |
| CACB2503            | 1,560                    | -1.9%         | 18,300            | 257                | 25,650         | 629                                      | (931)                                       | 27,000                      | 2.00                   | 23/10/2025      |
| CACB2504            | 910                      | -2.2%         | 22,600            | 103                | 25,650         | 471                                      | (439)                                       | 26,000                      | 2.00                   | 22/05/2025      |
| CACB2505            | 1,480                    | -1.3%         | 200               | 239                | 25,650         | 494                                      | (986)                                       | 26,300                      | 3.00                   | 07/10/2025      |
| CACB2506            | 1,060                    | 0.0%          | 0                 | 138                | 25,650         | 308                                      | (752)                                       | 27,400                      | 2.00                   | 26/06/2025      |
| CFPT2402            | 7,420                    | -2.4%         | 12,800            | 166                | 145,000        | 4,189                                    | (3,231)                                     | 134,064                     | 3.97                   | 24/07/2025      |
| CFPT2403            | 5,060                    | -0.6%         | 5,800             | 75                 | 145,000        | 3,410                                    | (1,650)                                     | 134,064                     | 3.97                   | 24/04/2025      |
| CFPT2404            | 3,250                    | -0.9%         | 10,800            | 265                | 145,000        | 1,975                                    | (1,275)                                     | 120,161                     | 14.90                  | 31/10/2025      |
| CFPT2405            | 3,120                    | 3.7%          | 300               | 183                | 145,000        | 1,733                                    | (1,387)                                     | 134,064                     | 9.93                   | 12/08/2025      |
| CFPT2406            | 880                      | 0.0%          | 0                 | 44                 | 145,000        | 155                                      | (725)                                       | 147,658                     | 24.83                  | 26/03/2025      |
| CFPT2407            | 920                      | 12.2%         | 21,700            | 138                | 145,000        | 166                                      | (754)                                       | 158,692                     | 24.83                  | 26/06/2025      |
| CFPT2501            | 1,120                    | 1.8%          | 8,200             | 166                | 145,000        | 463                                      | (657)                                       | 160,000                     | 10.00                  | 24/07/2025      |
| CFPT2502            | 1,370                    | 0.0%          | 28,700            | 257                | 145,000        | 458                                      | (912)                                       | 170,000                     | 10.00                  | 23/10/2025      |
| CFPT2503            | 1,770                    | -0.6%         | 103,500           | 407                | 145,000        | 558                                      | (1,212)                                     | 180,000                     | 10.00                  | 24/03/2026      |
| CFPT2504            | 760                      | 0.0%          | 73,500            | 103                | 145,000        | 269                                      | (491)                                       | 160,000                     | 10.00                  | 22/05/2025      |
| CFPT2505            | 2,400                    | 0.8%          | 300               | 331                | 145,000        | 969                                      | (1,431)                                     | 158,000                     | 10.00                  | 07/01/2026      |
| CFPT2506            | 1,080                    | 0.0%          | 0                 | 138                | 145,000        | 363                                      | (717)                                       | 164,000                     | 8.00                   | 26/06/2025      |
| CHDB2401            | 210                      | 0.0%          | 477,500           | 44                 | 22,550         | 33                                       | (177)                                       | 25,017                      | 3.34                   | 26/03/2025      |
| CHDB2501            | 810                      | -1.2%         | 5,000             | 138                | 22,550         | 308                                      | (502)                                       | 24,800                      | 2.00                   | 26/06/2025      |
| CHPG2402            | 560                      | -6.7%         | 19,500            | 98                 | 25,850         | 138                                      | (422)                                       | 28,177                      | 2.73                   | 19/05/2025      |
| CHPG2403            | 30                       | -25.0%        | 64,300            | 22                 | 25,850         | 0  | (30)  | 30,500                      | 4.00                   | 04/03/2025      |
| CHPG2406            | 850                      | -2.3%         | 22,900            | 258                | 25,850         | 282                                      | (568)                                       | 28,000                      | 4.00                   | 24/10/2025      |
| CHPG2407            | 480                      | -9.4%         | 1,074,910         | 75                 | 25,850         | 234                                      | (246)                                       | 26,000                      | 4.00                   | 24/04/2025      |
| CHPG2408            | 680                      | -4.2%         | 537,500           | 166                | 25,850         | 266                                      | (414)                                       | 27,000                      | 4.00                   | 24/07/2025      |
| CHPG2409            | 1,300                    | -3.7%         | 313,000           | 265                | 25,850         | 833                                      | (467)                                       | 25,000                      | 3.00                   | 31/10/2025      |
| CHPG2410            | 880                      | 0.0%          | 100               | 183                | 25,850         | 205                                      | (675)                                       | 28,000                      | 4.00                   | 12/08/2025      |
| CHPG2411            | 100                      | -28.6%        | 65,700            | 44                 | 25,850         | 3  | (97)  | 29,999                      | 4.00                   | 26/03/2025      |

This news is distributed by Research Department – Phu Hung Securities JSC. All the above information is collected from trusted sources. However, because the stock market sees influences from many complicated factors and is hard to predict, investors must be responsible for their own investments.





| CHPG2412 | 280   | -6.7%  | 129,200   | 138 | 25,850 | 28    | (252)   | 31,333 | 4.00  | 26/06/2025 |
|----------|-------|--------|-----------|-----|--------|-------|---------|--------|-------|------------|
| CHPG2501 | 1,030 | 6.2%   | 15,100    | 134 | 25,850 | 530   | (500)   | 25,500 | 3.00  | 24/06/2025 |
| CHPG2502 | 1,080 | -6.1%  | 5,100     | 226 | 25,850 | 391   | (689)   | 27,500 | 3.00  | 24/09/2025 |
| CHPG2503 | 970   | -5.8%  | 19,300    | 103 | 25,850 | 359   | (611)   | 27,000 | 2.00  | 22/05/2025 |
| CHPG2504 | 1,500 | -3.8%  | 19,900    | 257 | 25,850 | 418   | (1,082) | 29,000 | 2.00  | 23/10/2025 |
| CHPG2505 | 2,090 | -2.3%  | 19,800    | 407 | 25,850 | 546   | (1,544) | 30,000 | 2.00  | 24/03/2026 |
| CHPG2506 | 1,120 | -0.9%  | 18,100    | 331 | 25,850 | 372   | (748)   | 27,800 | 4.00  | 07/01/2026 |
| CHPG2507 | 800   | -47.4% | 20,000    | 138 | 25,850 | 142   | (658)   | 29,600 | 2.00  | 26/06/2025 |
| CMBB2402 | 1,910 | -2.6%  | 277,600   | 98  | 22,700 | 1,589 | (321)   | 20,403 | 1.70  | 19/05/2025 |
| CMBB2404 | 1,490 | -5.7%  | 26,600    | 22  | 22,700 | 1,341 | (149)   | 20,418 | 1.74  | 04/03/2025 |
| CMBB2405 | 680   | -2.9%  | 690,300   | 166 | 22,700 | 472   | (208)   | 22,590 | 3.48  | 24/07/2025 |
| CMBB2406 | 600   | -3.2%  | 887,800   | 75  | 22,700 | 457   | (143)   | 21,721 | 3.48  | 24/04/2025 |
| CMBB2407 | 1,540 | -4.9%  | 54,100    | 265 | 22,700 | 1,212 | (328)   | 22,590 | 1.74  | 31/10/2025 |
| CMBB2408 | 250   | -3.8%  | 33,700    | 44  | 22,700 | 63    | (187)   | 24,134 | 4.34  | 26/03/2025 |
| CMBB2409 | 450   | -6.3%  | 192,100   | 138 | 22,700 | 130   | (320)   | 25,099 | 4.34  | 26/06/2025 |
|          |       |        |           |     |        |       |         |        |       |            |
| CMBB2501 | 1,450 | -2.0%  | 200       | 166 | 22,700 | 1,029 | (421)   | 20,852 | 2.61  | 24/07/2025 |
| CMBB2502 | 1,680 | -4.5%  | 24,200    | 103 | 22,700 | 1,364 | (316)   | 20,852 | 1.74  | 22/05/2025 |
| CMBB2503 | 2,050 | -1.4%  | 20,900    | 257 | 22,700 | 1,192 | (858)   | 22,590 | 1.74  | 23/10/2025 |
| CMBB2504 | 2,590 | -1.1%  | 19,300    | 407 | 22,700 | 1,303 | (1,287) | 23,459 | 1.74  | 24/03/2026 |
| CMBB2505 | 1,710 | -1.2%  | 6,600     | 421 | 22,700 | 871   | (839)   | 22,800 | 3.00  | 07/04/2026 |
| CMBB2506 | 1,350 | 132.8% | 24,000    | 138 | 22,700 | 735   | (615)   | 23,025 | 1.74  | 26/06/2025 |
| CMSN2401 | 30    | -25.0% | 202,300   | 22  | 69,000 | 0     | (30)    | 82,000 | 8.00  | 04/03/2025 |
| CMSN2404 | 1,180 | 2.6%   | 42,100    | 166 | 69,000 | 437   | (743)   | 79,000 | 4.00  | 24/07/2025 |
| CMSN2405 | 490   | 0.0%   | 55,200    | 75  | 69,000 | 133   | (357)   | 79,000 | 4.00  | 24/04/2025 |
| CMSN2406 | 800   | -11.1% | 400,800   | 265 | 69,000 | 499   | (301)   | 79,000 | 6.00  | 31/10/2025 |
| CMSN2407 | 100   | 0.0%   | 234,100   | 44  | 69,000 | 4     | (96)    | 83,456 | 10.00 | 26/03/2025 |
| CMSN2408 | 250   | 8.7%   | 135,700   | 138 | 69,000 | 52    | (198)   | 85,678 | 10.00 | 26/06/2025 |
| CMSN2501 | 910   | 1.1%   | 8,600     | 134 | 69,000 | 411   | (499)   | 72,000 | 8.00  | 24/06/2025 |
| CMSN2502 | 960   | 3.2%   | 261,400   | 103 | 69,000 | 463   | (497)   | 73,000 | 5.00  | 22/05/2025 |
| CMSN2503 | 1,850 | 2.2%   | 16,900    | 257 | 69,000 | 814   | (1,036) | 75,000 | 5.00  | 23/10/2025 |
| CMSN2504 | 1,750 | 0.0%   | 0         | 138 | 69,000 | 410   | (1,340) | 77,700 | 4.00  | 26/06/2025 |
| CMWG2401 | 1,480 | 0.0%   | 32,700    | 98  | 56,400 | 183   | (1,297) | 65,479 | 3.97  | 19/05/2025 |
| CMWG2403 | 80    | 0.0%   | 438,800   | 22  | 56,400 | 7     | (73)    | 64,487 | 4.96  | 04/03/2025 |
| CMWG2405 | 520   | -7.1%  | 495,300   | 75  | 56,400 | 97    | (423)   | 66,000 | 4.00  | 24/04/2025 |
| CMWG2406 | 1,010 | -1.9%  | 344,200   | 166 | 56,400 | 346   | (664)   | 66,000 | 4.00  | 24/07/2025 |
| CMWG2407 | 610   | -1.6%  | 197,300   | 265 | 56,400 | 272   | (338)   | 70,000 | 6.00  | 31/10/2025 |
| CMWG2408 | 590   | 1.7%   | 800       | 91  | 56,400 | 119   | (471)   | 65,000 | 6.00  | 12/05/2025 |
| CMWG2409 | 100   | 0.0%   | 0         | 44  | 56,400 | 4     | (96)    | 68,888 | 10.00 | 26/03/2025 |
| CMWG2410 | 250   | 0.0%   | 353,300   | 138 | 56,400 | 49    | (201)   | 70,777 | 10.00 | 26/06/2025 |
| CMWG2501 | 940   | 0.0%   | 22,400    | 134 | 56,400 | 384   | (556)   | 62,000 | 5.00  | 24/06/2025 |
| CMWG2502 | 850   | -4.5%  | 1,357,400 | 103 | 56,400 | 401   | (449)   | 60,000 | 5.00  | 22/05/2025 |
| CMWG2502 | 1,410 | -3.4%  | 138,300   | 257 | 56,400 | 630   | (780)   | 63,000 | 5.00  | 23/10/2025 |
| CMWG2504 | 1,800 | -1.6%  | 78,900    | 407 | 56,400 | 765   | (1,035) | 66,000 | 5.00  | 24/03/2026 |
| CMWG2505 | 1,450 | -0.7%  | 100       | 239 | 56,400 | 601   | (849)   | 61,000 | 6.00  | 07/10/2025 |
| CMWG2505 | 1,430 | 0.0%   | 0         | 138 | 56,400 | 311   | (1,419) | 66,900 | 3.00  | 26/06/2025 |
|          |       |        |           |     |        |       |         |        |       |            |
| CSHB2401 | 680   | -2.9%  | 100       | 91  | 10,650 | 74    | (606)   | 11,500 | 2.00  | 12/05/2025 |
| CSHB2402 | 210   | -8.7%  | 648,300   | 44  | 10,650 | 38    | (172)   | 11,333 | 2.00  | 26/03/2025 |
| CSHB2403 | 310   | -6.1%  | 926,200   | 138 | 10,650 | 42    | (268)   | 12,333 | 2.00  | 26/06/2025 |
| CSHB2501 | 870   | -2.2%  | 1,800     | 134 | 10,650 | 198   | (672)   | 11,000 | 2.00  | 24/06/2025 |
| CSSB2401 | 180   | -5.3%  | 402,900   | 44  | 18,950 | 58    | (122)   | 19,999 | 4.00  | 26/03/2025 |
| CSTB2402 | 3,150 | 5.0%   | 1,545,000 | 98  | 38,650 | 2,972 | (178)   | 30,000 | 3.00  | 19/05/2025 |
| CSTB2404 | 1,970 | 3.7%   | 648,200   | 22  | 38,650 | 1,925 | (45)    | 31,000 | 4.00  | 04/03/2025 |
| CSTB2408 | 1,050 | 2.9%   | 266,200   | 75  | 38,650 | 873   | (177)   | 36,000 | 4.00  | 24/04/2025 |
| CSTB2409 | 1,430 | 2.1%   | 721,000   | 166 | 38,650 | 1,099 | (331)   | 36,000 | 4.00  | 24/07/2025 |
| CSTB2410 | 1,940 | 3.2%   | 36,700    | 265 | 38,650 | 1,353 | (587)   | 38,000 | 3.00  | 31/10/2025 |
| CSTB2411 | 1,930 | 3.2%   | 100       | 91  | 38,650 | 1,308 | (622)   | 34,000 | 4.00  | 12/05/2025 |
| CSTB2412 | 620   | 6.9%   | 38,100    | 44  | 38,650 | 353   | (267)   | 38,686 | 4.00  | 26/03/2025 |
| CSTB2413 | 1,030 | 2.0%   | 6,500     | 138 | 38,650 | 536   | (494)   | 39,679 | 4.00  | 26/06/2025 |
| CSTB2501 | 2,440 | 0.8%   | 100       | 134 | 38,650 | 1,990 | (450)   | 33,500 | 3.00  | 24/06/2025 |
|          |       |        |           |     |        |       |         |        |       |            |





| CSTB2502 | 2,560 | 4.9%  | 600     | 226 | 38,650 | 1,740 | (820)   | 35,500 | 3.00 | 24/09/2025 |
|----------|-------|-------|---------|-----|--------|-------|---------|--------|------|------------|
| CSTB2503 | 2,750 | 4.6%  | 406,400 | 103 | 38,650 | 2,262 | (488)   | 35,000 | 2.00 | 22/05/2025 |
| CSTB2504 | 3,130 | 2.6%  | 15,900  | 257 | 38,650 | 1,999 | (1,131) | 38,000 | 2.00 | 23/10/2025 |
| CSTB2505 | 2,200 | 4.8%  | 100     | 239 | 38,650 | 979   | (1,221) | 40,000 | 3.00 | 07/10/2025 |
| CSTB2506 | 1,710 | 0.0%  | 0       | 138 | 38,650 | 1,447 | (263)   | 38,100 | 2.00 | 26/06/2025 |
| CTCB2403 | 880   | -2.2% | 265,700 | 265 | 25,700 | 466   | (414)   | 26,000 | 5.00 | 31/10/2025 |
| CTCB2404 | 1,140 | 0.0%  | 100     | 183 | 25,700 | 478   | (662)   | 25,000 | 5.00 | 12/08/2025 |
| CTCB2405 | 380   | 0.0%  | 0       | 44  | 25,700 | 96    | (284)   | 26,868 | 5.00 | 26/03/2025 |

 $(*) All \ are \ buying \ stock \ rights, \ conducted \ in \ European \ style \ and \ payment \ method \ is \ in \ cash$ 

(\*\*) PHS evaluates in Black-Scholes model

# LIST OF CODES ANALYZED

| Ticker            | Exchange    | Market price | Reasonable price *                    | Report date | 2025F EAT (bil. VND) |
|-------------------|-------------|--------------|---------------------------------------|-------------|----------------------|
| HPG               | HOSE        | 25,850       | 32,400                                | 10/02/2025  | 14,815               |
| VNM               | HOSE        | 61,000       | 72,500                                | 21/01/2025  | 9,812                |
| STB               | HOSE        | 38,650       | 38,800                                | 13/01/2025  | 12,683               |
| ACB               | HOSE        | 25,650       | 31,900                                | 31/12/2024  | 17,120               |
| MBB               | HOSE        | 22,700       | 31,100                                | 31/12/2024  | 22,022               |
| MSB               | HOSE        | 11,400       | 13,600                                | 31/12/2024  | 4,508                |
| SHB               | HOSE        | 10,650       | 12,400                                | 31/12/2024  | 6,893                |
| TCB               | HOSE        | 25,700       | 30,700                                | 31/12/2024  | 23,928               |
| TPB               | HOSE        | 16,850       | 19,700                                | 31/12/2024  | 5,668                |
| VIB               | HOSE        | 20,500       | 22,900                                | 31/12/2024  | 7,233                |
| VPB               | HOSE        | 18,900       | 24,600                                | 31/12/2024  | 13,111               |
| CTG               | HOSE        | 40,500       | 42,500                                | 31/12/2024  | 21,257               |
| HDB               | HOSE        | 22,550       | 28,000                                | 31/12/2024  | 13,411               |
| VCB               | HOSE        | 91,500       | 104,500                               | 31/12/2024  | 35,641               |
| <u>vcв</u><br>BID | HOSE        | 40,000       | 41,300                                | 31/12/2024  | 24,111               |
| LPB               | HOSE        | 37,350       | 28,700                                | 31/12/2024  | 7,805                |
|                   |             | *            |                                       |             |                      |
| MSH<br>TCM        | HOSE        | 51,900       | 58,500                                | 31/12/2024  | 436<br>324           |
| TCM<br>IDC        | HOSE<br>HNX | 41,200       | 50,800                                | 31/12/2024  |                      |
| <u>IDC</u>        | HOSE        | 53,800       | 72,000                                | 31/12/2024  | 2,080<br>511         |
| SZC               | HOSE        | 43,600       | 49,500<br>80,000                      | 31/12/2024  | 2,675                |
| BCM               |             | 70,500       | · · · · · · · · · · · · · · · · · · · | 31/12/2024  |                      |
| SIP               | HOSE        | 81,200       | 88,000                                | 31/12/2024  | 1,079                |
| <u>DBD</u>        | HOSE        | 59,400       | 68,000                                | 31/12/2024  | 339                  |
| <u>IMP</u>        | HOSE        | 48,000       | 41,800                                | 31/12/2024  | 349                  |
| <u>VHC</u>        | HOSE        | 69,500       | 83,900                                | 31/12/2024  | 1,330                |
| ANV               | HOSE        | 16,400       | 17,200                                | 31/12/2024  | 156                  |
| <u>FMC</u>        | HOSE        | 46,800       | 50,300                                | 31/12/2024  | 343                  |
| SAB               | HOSE        | 51,900       | 64,000                                | 31/12/2024  | 4,802                |
| DRI               | UPCOM       | 12,803       | 15,100                                | 31/12/2024  | 127                  |
| <u>DPR</u>        | HOSE        | 41,100       | 43,500                                | 31/12/2024  | 299                  |
| MWG               | HOSE        | 56,400       | 73,600                                | 31/12/2024  | 5,529                |
| PNJ               | HOSE        | 95,000       | 118,800                               | 31/12/2024  | 2,399                |
| <u>VSC</u>        | HOSE        | 18,050       | 18,200                                | 31/12/2024  | 202                  |
| GMD               | HOSE        | 60,600       | 71,000                                | 31/12/2024  | 1,331                |
| <u>HAH</u>        | HOSE        | 53,000       | 55,200                                | 31/12/2024  | 732                  |
| <u>PVT</u>        | HOSE        | 25,850       | 31,500                                | 31/12/2024  | 1,375                |

Source: PHS \* Reasonable price hasn't been adjusted with operated rights after reporting date

#### **Analyst Certification**

The report is made by **Pham Quang Chuong, analyst** – Phu Hung Securities Joint Stock Company. Each personnel in charge of analyzing, strategy, or research is responsible for the preparation and content of all or any identified portion of this research report hereby certifies that, all of the views expressed by that research analyst, strategist or research associate in this research report truly and accurately reflect their personal views about the issues mentioned in the report. Each research analyst(s), strategist(s) or research associate(s) also certify that no part of their compensation was, is, or will be, directly or indirectly, related to the specific recommendation(s) or view(s) expressed by that research analyst, strategist or research associate in this report.

#### Disclaimer

This report is prepared by Phu Hung Securities (PHS) in order to provide information. The information presented in this report is collected from sources believed to be reliable, but PHS does not guarantee the accuracy or sufficient of such information. The views, estimates, and forecasts in this report reflect the writer point of view at the time issuing the report and might change without advance notice. This report is not a recommendation on selling or offer of buying on any code. The report is not for the purpose of providing personal investment consulting and does not consider specific investing target, finance status, or demand of any individual. PHS, associated companies and/or their staffs and directors might be benefited, and might take related trades on the stocks or rights chose to be mentioned in this report. PHS might also execute or seek to execute investing bank services or other services to the companies mentioned in this report. PHS, associated companies and/or their staffs and directors are not to be held to any legal responsibility toward any direct or consequence damages from using this report or its contents.

#### © Phu Hung Securities Corporation

F21, Phu My Hung Tower,

08 Hoang Van Thai, Tan Phu Ward, District 7, HCMC

Customer Service: 1900 25 23 58 Call Center: (84-28) 5 413 5488

E-mail: info@phs.vn / support@phs.vn Web: www.phs.vn

#### **District 1 Branch**

Room 1003A, 10th Floor, No. 81-83-83B-85 Ham Nghi Street, Nguyen Thai Binh Ward,

District 1, Ho Chi Minh City **Phone:** (+84-28) 3 535 6060 **Fax:** (+84-28) 3 535 2912

### Phu My Hung Trading office

Ground Floor, CR2-08, 107 Ton Dat Tien, Tan Phu Ward, District 7, Ho Chi Minh City

**Phone:** (+84-28) 5 413 5478 **Fax:** (+84-28) 5 413 5473

#### **District 3 Branch**

4th Floor, 458 Nguyen Thi Minh Khai, Ward 2, District 3, Ho Chi Minh City

**Phone:** (+84-28) 3 820 8068 **Fax:** (+84-28) 3 820 8206

#### **Thanh Xuan Branch**

5th Floor, UDIC Complex Building, N04 Hoang Dao Thuy, Trung Hoa Ward, Cau

Giay District, Ha Noi

**Phone:** (+84-24) 6 250 9999 **Fax:** (+84-24) 6 250 6666

#### **Tan Binh Branch**

Park Legend Building, 251 Hoang Van Thu Street, Ward 2, Tan Binh District, Ho

Chi Minh City

**Phone:** (+84-28) 3 813 2401 **Fax:** (+84-28) 3 813 2415

# **Hai Phong Branch**

2nd Floor, Building No.18 Tran Hung Dao, Hoang Van Thu Ward, Hong Bang District,

Hai Phong

**Phone:** (+84-22) 384 1810 **Fax:** (+84-22) 384 1801